

# हेमवती नन्दन बहुगुणा गढ़वाल विश्वविद्यालय Hemvati Nandan Bahuguna Garhwal University श्रीनगर गढ़वाल (उत्तराखण्ड)—246174 Srinagar Garhwal (Uttarakhand) - 246174 (केन्द्रीय विश्वविद्यालय) (A Central University)

पत्रांक : हे॰न॰ब॰ग॰वि॰वि॰ / प्र०परी० / २०२२ / १०५

दिनांक : 07/04/2022

सेवा में,

समस्त प्राचार्य / निदेशक, सम्बद्ध महाविद्यालय / संस्थान। हे0न0ब0 गढ़वाल विश्वविद्यालय, श्रीनगर, गढवाल।

विषय:— सत्र 2022—23 से स्नातक (UG) एवं स्नाकोत्तर (PG) कक्षा में छात्र / छात्राओं को प्रवेश के सम्बन्ध में। महोदय / महोदया,

कृपया, विश्वविद्यालय अनुदान आयोग, नई दिल्ली द्वारा प्रेषित पत्र सं० F.13-11/2020(CU) दिनांक 06 अप्रैल 2022 के सन्दर्भ में आपको अवगत करवाना है कि, विश्वविद्यालय से सम्बद्ध समस्त महाविद्यालयों/संस्थानों में भी सत्र 2022—23 से स्नातक (UG) एवं स्नातकोत्तर (PG) कक्षा में समस्त छात्र/छात्राओं का प्रवेश Common University Entrance Test (CUET) के माध्यम से अनिवार्य कर दिया गया है। यह प्रवेश परीक्षा राष्ट्रीय परीक्षा एजेंसी (NTA) द्वारा सम्पन्न करवायी जा रही है। प्रवेश परीक्षा के आनलाइन आवेदन फार्म के लिये लिंक https://cuet.samarth.ac.in/. दिनॉक 06/04/2022 से खोल दिया गया है। इस परीक्षा में उर्त्तीण (Qualified) छात्र/छात्राओं को ही स्नातक (UG) एवं स्नाकोत्तर (PG) कक्षा में प्रवेश दिया जायेगा।

#### संलग्नक:-

- 1. विश्वविद्यालय अनुदान आयोग, नई दिल्ली द्वारा निर्गत पत्र की प्रति।
- राष्ट्रीय परीक्षा एजेंसी (NTA) द्वारा प्रेषित दिशा निर्देशों की प्रति।

कुलसचिव

# प्रतिलिपि:- निम्न को सूचनार्थ एवं आवश्यक कार्यवाही हेतु प्रेषित।

- 1. जनसम्पर्क अधिकारी ।
- 2. वित्त अधिकारी / परीक्षा नियंत्रक / समस्त उपकुलसचिव / सहायक कुलसचिव।
- 3. निजी सचिव कुलसचिव, कुलसचिव महोदय को सादर सूचनार्थ।
- 4. निजी सचिव प्रति कुलपति, माननीय प्रति कुलपति महोदय को सादर सूचनार्थ।
- 5. निजी सचिव कुलपति, माननीय कुलपति महोदया को सादर सूचनार्थ।

कुलसचिव





प्रो. रजनीश जैन

Prof. Rajnish Jain Secretary

विश्वविद्यालय अनुदान आयोग **University Grants Commission** 

(शिक्षा मंत्रालय, भारत सरकार) (Ministry of Education, Govt. of India)

बहादरशाह जफ़र मार्ग, नई दिल्ली-110002 Bahadur Shah Zafar Marg, New Delhi-110002

> Ph.: 011-23236288/23239337 Fax: 011-2323 8858 E-mail: secy.ugc@nic.in

No. F. 13-11/2020 (CU)

6th April, 2022

Respected Madam/Sir,

In continuation to our earlier letters regarding participation in the Common University Entrance Test (CUET) in all UGC funded Central Universities for admission of the students in UG programmes, it is clarified that all the central universities and their colleges should use only the scores of CUET while admitting the students in UG programmes. However, in some activity-based courses such as Fine Arts/Performing Arts/Sports/ Physical Education etc., additional criteria may be used.

With kind regards,

Yours sincerely,

(Rajnish Jain)

To

The Vice Chancellors of 45 Central Universities





(An Autonomous Organization under the Department of Higher Education, Ministry of Education, Government of India)

# <u>PUBLIC NOTICE: CUET (UG) - 2022</u> Dated: 26.03.2022

Subject: Conduct of the Common University Entrance Test CUET (UG)-2022 for Under Graduate Programmes in Central Universities for the Academic Session 2022-23

The National Testing Agency (NTA) is established by Ministry of Education, MoE (Earlier known as Ministry of Human Resource Development-MHRD) as an independent/ autonomous, self-reliant and self-sustained premier testing organization.

National Testing Agency has been entrusted with the responsibility of conducting the Undergraduate entrance tests for all the Central Universities (CUs) for the academic session 2022-2023. CUET will provide a single window opportunity to students to seek admission in any of the Central Universities (CUs) across the country.

The CUET (UG) - 2022 will be conducted in **Computer Based Test (CBT) Mode**. The aspirants who desire to appear for the test, may refer to the Information Bulletin for admission to **Undergraduate programmes** of the desired **Central Universities (CUs)** for admission into the **Undergraduate Programmes**.

The details of the programmes offered by Central Universities (CUs) are being made available on their respective websites.

Online Application Forms for Undergraduate Programmes will open from 02.04.2022, the link for the same will be made available on the official website <a href="https://cuet.samarth.ac.in/">https://cuet.samarth.ac.in/</a>. Candidates who wish to appear for CUET (UG) – 2022 are advised to go through the required eligibility of the desired University/ Universities for selecting the options from UG Programmes being offered. The Application will be open from 02.04.2022 to 30.04.2022.

## **Examination Structure for CUET (UG) - 2022:**

CUET (UG) – 2022 will consist of the following 4 Sections:

- ➤ **Section IA** 13 Languages
- ➤ Section IB 20 Languages
- ➤ Section II 27 Domain specific Subjects
- **Section III** General Test

Choosing options from each Section is not mandatory. Choices should match the requirements of the desired University.

# Broad features of CUET (UG) - 2022 are as follows:

Section	Subjects/ Tests	Questions to be Attempted	Question Type	Duration
Section IA - Languages  Section IB - Languages	There are 13* different languages. Any of these languages may be chosen.  There are 20** Languages. Any other language apart from those offered in Section I A may be chosen.	40 questions to be attempted out of 50 in each language	Language to be tested through Reading Comprehension (based on different types of passages—Factual, Literary and Narrative, [Literary Aptitude and Vocabulary]	45 Minutes for each language







(An Autonomous Organization under the Department of Higher Education, Ministry of Education, Government of India)

(All Autonomo	us Organization under the Departi	Hent of Higher Lu	dealion, willistry of Education, C	JOVETHINETIL OF ITIGI
Section II - Domain	There are 27*** Domains specific subjects being offered under this Section. A candidate may choose a maximum of Six (06) Domains as desired by the applicable University/ Universities.	40 Questions to be attempted out of 50	<ul> <li>Input text can be used for MCQ Based Questions</li> <li>MCQs based on NCERT Class XII syllabus only</li> </ul>	45 Minutes for each Domain Specific Subjects.
Section III- General Test	For any such undergraduate programme/ programmes being offered by Universities where a General Test is being used for admission.	60 Questions to be attempted out of 75	<ul> <li>Input text can be used for MCQ Based Questions</li> <li>General Knowledge, Current Affairs, General Mental Ability, Numerical Ability, Quantitative Reasoning (Simple application of basic mathematical concepts arithmetic/algebra geometry/mensuration/s tat taught till Grade 8), Logical and Analytical Reasoning</li> </ul>	60 Minutes

- \* Languages (13): Tamil, Telugu, Kannada, Malayalam, Marathi, Gujarati, Odiya, Bengali, Assamese, Punjabi, English, Hindi and Urdu
- \*\* Languages (20): French, Spanish, German, Nepali, Persian, Italian, Arabic, Sindhi, Sanskrit, Kashmiri, Konkani, Bodo, Dogri, Maithili, Manipuri, Santhali, Tibetan, Japanese, Russian, Chinese.
- \*\*\* Domain Specific Subjects (27): 1.Accountancy/ Book Keeping 2.Biology/ Biological Studies/ Biotechnology/Biochemistry 3.Business Studies 4.Chemistry 5.Computer Science/ Informatics Practices 6.Economics/ Business Economics 7.Engineering Graphics 8.Entrepreneurship 9.Geography/Geology 10.History 11.Home Science 12.Knowledge Tradition and Practices of India 13.Legal Studies 14.Environmental Science 15.Mathematics 16.Physical Education/ NCC /Yoga 17.Physics 18.Political Science 19.Psychology 20.Sociology 21.Teaching Aptitude 22.Agriculture 23. Mass Media/ Mass Communication 24.Anthropology 25.Fine Arts/ Visual Arts (Sculpture/ Painting)/Commercial Arts, 26. Performing Arts (i) Dance (Kathak/ Bharatnatyam/ Oddisi/ Kathakali/Kuchipudi/ Manipuri (ii) Drama- Theatre (iii) Music General (Hindustani/ Carnatic/ Rabindra Sangeet/ Percussion/ Non-Percussion), 27. Sanskrit

For all Shastri (Shastri 3 years/4 years Honours) Equivalent to B.A./B.A. Honours courses i.e. Shastri in Veda, Paurohitya (Karmakand), Dharamshastra, Prachin Vyakarana, Navya Vyakarana, Phalit Jyotish, Siddhant Jyotish, Vastushastra, Sahitya,Puranetihas, Prakrit Bhasha,Prachin Nyaya Vaisheshik, Sankhya Yoga, Jain Darshan,Mimansa,AdvaitaVedanta,Vishihstadvaita Vedanta, Sarva Darshan, a candidate may choose Sanskrit as the Domain.

For those who are writing Sanskrit as a domain subject in Section 2, Sanskrit paper in Section 1B will be used for testing their Reading Comprehension (based on different types of passages—Factual, Literary and Narrative, [Literary Aptitude and Vocabulary].

- A Candidate can choose a maximum of any 3 languages from Section IA and Section IB taken together. However, the third language chosen needs to be in lieu of 6<sup>th</sup> domain specific Subject chosen by the candidate as applicable (so the maximum number of tests to be taken remains 9 only i.e. 2 Languages+6 Domain Specific Subjects+1 General Test OR 3 Languages+5 Domain Specific Subjects+1 General Test: flexibility being provided to help a candidate apply for many Universities depending on their eligibility conditions).
- Section II offers 27 Subjects, out of which a candidate may choose a maximum of 6 Subjects.









(An Autonomous Organization under the Department of Higher Education, Ministry of Education, Government of India)

- Section III comprises General Test.
- For choosing Languages from Section IA and IB and domain specific Subjects from Section II and General Test under Section III, the Candidate must refer to the requirements of his/her intended University.

<b>Mode of the Test</b>	Computer Based Test-CBT		
Test Pattern	Objective type with Multiple Choice Questions		
Medium	13 languages ( Tamil, Telugu, Kannada, Malayalam, Marathi, Gujarati, Odiya, Bengali, Assamese, Punjabi, English, Hindi and Urdu)		
Syllabus	Section IA & IB: Language to be tested through Reading Comprehension (based on different types of passages—Factual, Literary and Narrative [Literary Aptitude & Vocabulary]  Section II: As per NCERT model syllabus as applicable to Class XII only  Section III: General Knowledge, Current Affairs, General Mental Ability, Numerical Ability, Quantitative Reasoning (Simple application of basic mathematical concepts arithmetic/algebra geometry/mensuration/stat taught till Grade 8), Logical and Analytical Reasoning		
Registration	Registration will be online at <a href="https://cuet.samarth.ac.in/">https://cuet.samarth.ac.in/</a> . (available from 02.04.2022)		

#### Level of questions for CUET (UG) -2022:

All questions in various testing areas will be benchmarked at the level of Class XII only. Students having studied Class XII Board syllabus would be able to do well in CUET (UG) -2022.

#### **Number of attempts:**

If any University permits students of previous years of class XII to take admission in the current year also, such students would also be eligible to appear in CUET (UG) - 2022.

### **Choice of Languages and Subjects:**

Generally the languages/subjects chosen should be the ones that a student has opted in his latest Class XII Board examination. However, if any University permits any flexibility in this regards, the same can be exercised under CUET (UG) -2022 also. Candidates must carefully refer to the eligibility requirements of various Central Universities in this regard. Moreover, if the subject to be studied in the Undergraduate course is not available in the list of **27 Domain Specific Subject** being offered, the Candidate may choose the Subject closest to his/her choice for e.g. For Biochemistry the candidate may choose Biology.

#### **Schedule of Examination**

Examination will be conducted on multiple days in two shifts, depending on the number of Candidates and Languages/Tests taken by them.

Candidates are advised to visit the NTA CUET (UG)-2022 official website <a href="https://cuet.samarth.ac.in/">https://cuet.samarth.ac.in/</a>, (available from 02.04.2022) for latest updates regarding the Examination.

For any queries/ clarifications, candidates can also call at the NTA Helpline number 011-40759000 or 011-6922 7700 or write to NTA at <u>cuet-ug@nta.ac.in</u>

(Dr. Sadhana Parashar) Senior Director (Exams)









(An Autonomous Organization under the Department of Higher Education, Ministry of Education, Government of India)

## **PUBLIC NOTICE**

# Common University Entrance Test CUET (UG) - 2022 Date: 02.04.2022

National Testing Agency has been entrusted with the responsibility of conducting the Undergraduate Entrance Tests for all the Central Universities (CUs) for the academic session 2022-23.

CUET (UG) 2022 will provide a single window opportunity to students to seek admission in any of the Central Universities (CUs) across the country for various Undergraduate Programmes.

The National Testing Agency (NTA) will be conducting the **Common University Entrance Test (CUET (UG) – 2022)** for admission to various Undergraduate courses/ programmes offered by central and other participating Universities/ Institutes across the country for the academic year 2022-23 in **CBT Mode** as per details given below:

Duration of Online registration and submission of Application Form for CUET (UG) - 2022	06 April to 06 May, 2022 (upto 5:00 pm)			
Last Date of successful fee transaction	06 May, 2022 (upto 11:50 pm)			
<b>Dates of Examination</b> First and second week of July, 2022				
<b>Duration of Examination</b>	Slot 1: 195 minutes (3:15 hours) Slot 2: 225 minutes (3:45 hours)			
Mode of Examination	LAN Based CBT (Computer Based Test)			
Pattern of Examination	Multiple Choice Questions (MCQs)			
Medium of Paper	13 languages i.e. English, Hindi, Assamese, Bengali, Gujarati, Kannada, Malayalam, Marathi, Odia, Punjabi, Tamil, Telugu, and Urdu.			

Candidates who desire to appear in **CUET (UG) - 2022** may read the detailed Information Bulletin hosted on <a href="https://cuet.samarth.ac.in">https://cuet.samarth.ac.in</a>, <a href="www.nta.ac.in">www.nta.ac.in</a> and the Prospectus available at Participating Universities/ Institutes websites carefully for eligibility, scheme/duration/timings/medium/fee of examination, syllabus, exam cities, important dates, admission procedure etc. before applying.

Candidates may apply online only at <a href="https://cuet.samarth.ac.in">https://cuet.samarth.ac.in</a> during the period specified above. The exam fee is also required to be paid online through payment gateway, using debit/credit cards or internet banking or Paytm.

For any queries/ clarifications, candidates can call 011-40759000 or write to NTA at: <a href="mailto:cuet-ug@nta.ac.in">cuet-ug@nta.ac.in</a>.

The Candidates are advised to keep visiting the official websites of NTA (<a href="https://cuet.samarth.ac.in">www.nta.ac.in</a>) and (<a href="https://cuet.samarth.ac.in">https://cuet.samarth.ac.in</a>) for the latest updates.

(Dr. Sadhana Parashar) Senior Director (Exams)




Appendix -IX

# Replica of CUET (UG) - 2022 Examination

Steps to be followed for the New Registration Step 1: "New Registration"

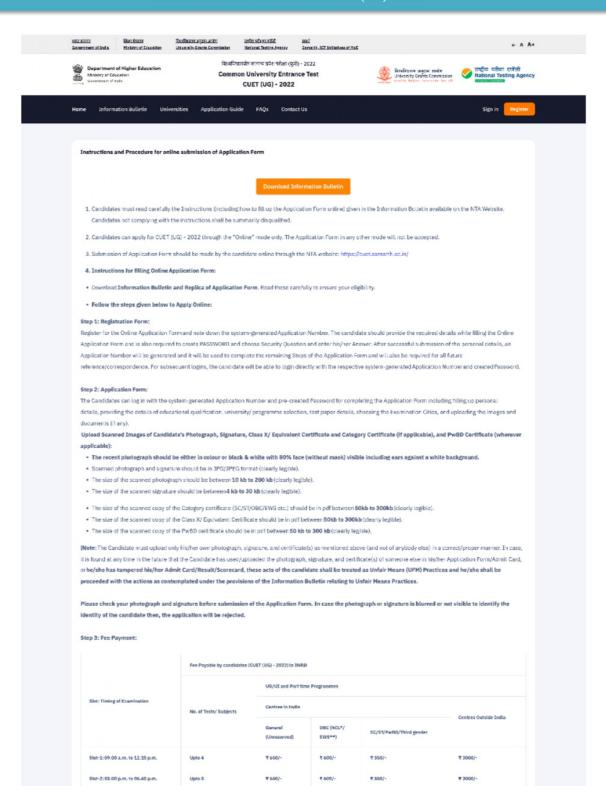
Click on the "Register" button for the fresh registration for the CUET (UG) -2022 exam.

CUET (UG) 2022 portal: https://cuet.samarth.ac.in



Step 2: Instructions and Procedure for online submission of Application Form

 Applicant should read the Information Bulletin carefully before applying for the CUET (UG) 2022 exam.



- \* NCL: Non-Ereamy Layer
- \*\* EWS: Economically Weaker Section

EProcessing charges and Goods & Service Taxes (GST) are to be paid by the candidate, as applicable.

After completing Step 1 and Step 2, the candidates must pay the requisite examination fee. The fee can be submitted only online through Net Banking, Credit Card, Debit Card, UPI, or Paytrn Services. Processing charges and GST as applicable are chargeable to the candidate (in addition to the examination fee) by the concerned Bank/Payment Gateway Internation.

The Confirmation Page of the online Application Form will be generated only after successful payment by the Candidate. In case the Confirmation Page is not generated after payment of fee, then the candidate may have to approach the concerned Bank/Payment Cateway (in the helpline number and e-mail given in the Information Bulletin) for ensuring the successful payment or for obtaining the refund of duplicate/multiple payments).

- 5. Candidates shall ensure that the information entered by them in their respective online Application Form is correct.
- 6. All candidates must ensure that they have provided the correct e-mail address and mobile number.
- Information provided by the candidates in their respective online Application Forms, I ke the Name of the Candidate, Contact Details, Address Details, Category, Gender,
   PNBD Status, Educational Qualification Details, Date of Birth, Choice of Exam cities, etc. will be treated as final. Any request for change in such particulars will not be considered by NTA under any circumstances.
- 8. NTA does not edit/modify/aiter any information entered by the candidates after completion of the application process under any circumstances. Any request for change in information thereafter will not be entertained. Therefore, candidates are advised to exercise utmost caution before filling up the correct details in the Application Form.
- 9. NTA disclaims any liability that may arise to a candidate(s) due to incorrect information provided by him/her in his/her online Application Form.
- 10. Candidates must ensure that their email address and mobile number to be registered in their online Application Form are their own, as relevant/important information/communication will be sent by NTA through c-mail on the registered E-mail Address and through SMS on the registered mobile number only, NTA shall not be responsible for any non-communication /miscommunication with a candidate in the E-mail Address or Mobile Number given by him/liber other than his/line own.
- 11. Candidates are advised to visit the NTA Website (www.nta.ac.in) and check their E-mails regularly for the latest updates.
- 12. Candidates shall appear at their own cost at the Examination Centre on the Date, Shift, and Time indicated on their Admit Cards issued by the NTA in due course through its Website.
- 13. Important Instruction about PASSWORD
- i. During online form filling, the candidate will be required to choose PASSWDRD and Security Question and its Answer. The candidate is advised to record/remember their password for all future logins.
- ii. For subsequent lagins, the candidate will be able to login directly with their respective system-generated Application Number and the chasen Password.
- iii. The candidate is advised not to disclose or share their password with anybody. Neither NTA nor SAMARTH will be responsible for the violation or misuse of the password of a candidate.
- iv. Candidates can change his/her passwords after login if desired.
- v. Candidates should remember to log out at the end of their session so that the particulars of the candidate cannot be tampered with or modified by unauthorized persons.
- The Password must be as per the following Password policy.
- i. Password must be 8 to 13 characters long.
- ii. Password must have at least one Uppercase alphabet.
- iii. Password must have at least one Lowercase alphabet.
- iv. Password must have at least one numeric value.
- y. Password must have at leastone special character eg.!@#\$%^&\*-.

How to reset your Password: The following options are available to reset Password

- i. Using Security Question and its Answer you have chosen during Form filling.
- ii. Using a verification code sent via text message (SMS) to your Registered Mobile No
- iii. Using a reset link sent via Email to your Registered Email address.

1 have read and understood the contents of the Enformation Bulletin and Examination Scheme of CUET (UG) – 2022 hosted on the NTA website.

Click here to Procees

& Disclaims

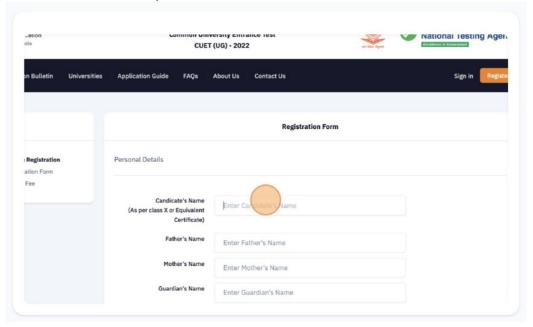
This site is designed and hosted by Samarth and the contents are provided by NTA. For any further information, please and to the NTA forming 3.7%

Samarth eGov

## Step 3: Registration form

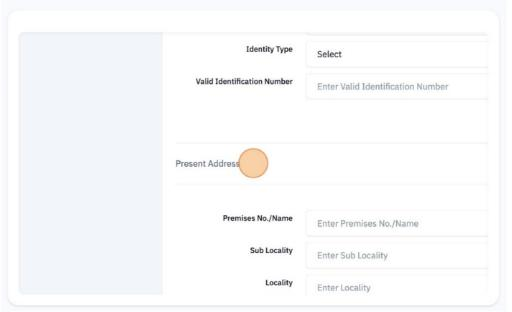
### 3.1 Personal Details

Applicant have to fill in their personal information and other details.



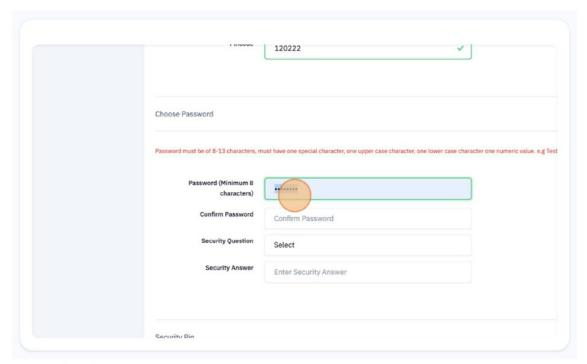
### 3.2 Present Address

Applicant have to fill in the present address details.

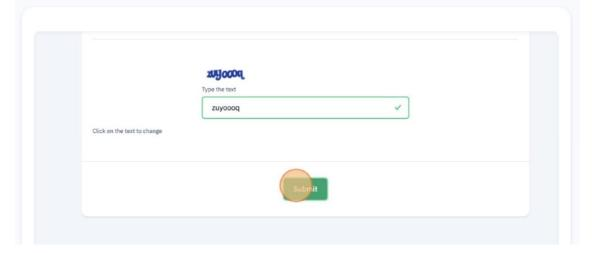


#### 3.3 Choose Password

Applicant have to choose the password.

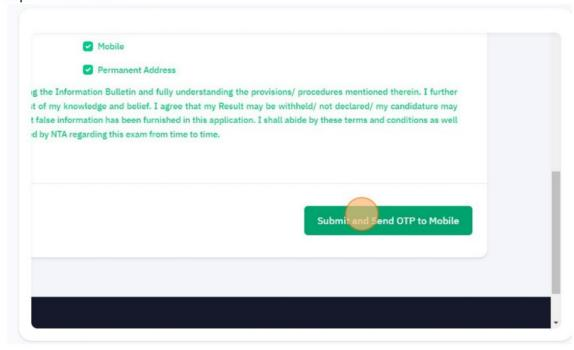


# 3.4 Security Pin



## Step 4: Preview of the personal details

Applicant can preview and verify the personal details and can click on "submit and send OTP to mobile" button to proceed further.

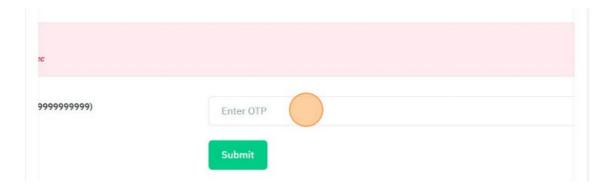


Applicant can also edit the details (if required) by clicking on the "Edit Registration Details" button.

### Step 5: Verification of OTP

Each Applicant has to complete the OTP verification process.

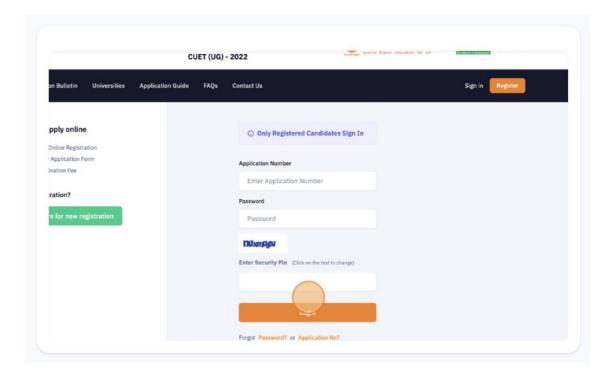
OTP will be received on the registered mobile number/Email id of the Applicant.



- Applicant will receive an Application form number after the successful verification of the OTP on their registered mobile number/Email id.
- Applicant are advised to note the application form number for the future reference.

Step 6: Login

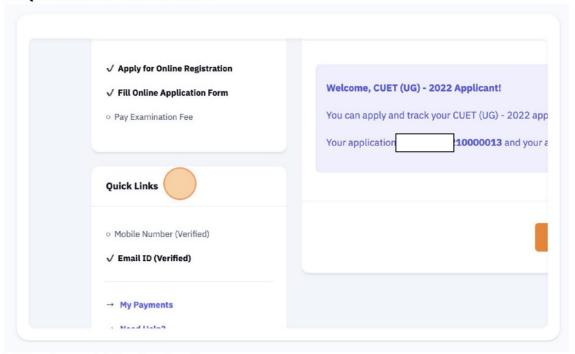
After successful OTP verification, Applicant can login by using the application form number and password.



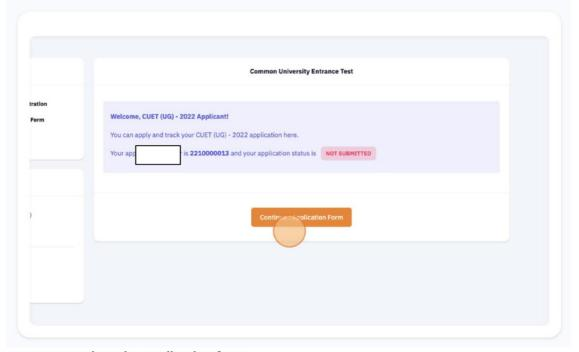
• Applicant who has already signed in, can continue the application form process by clicking on the "Continue Application form" button.

### 6.1 Check Form Status

## 6.2 Quick Links for Account Actions

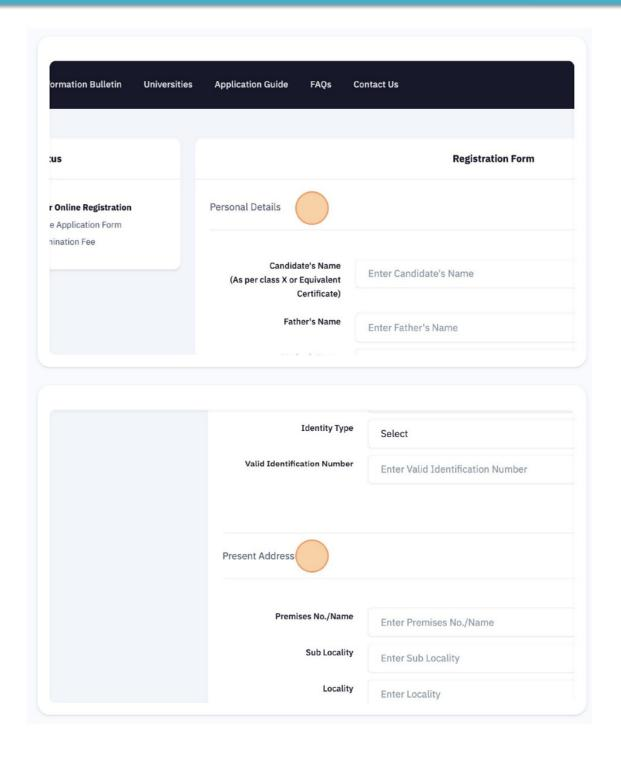


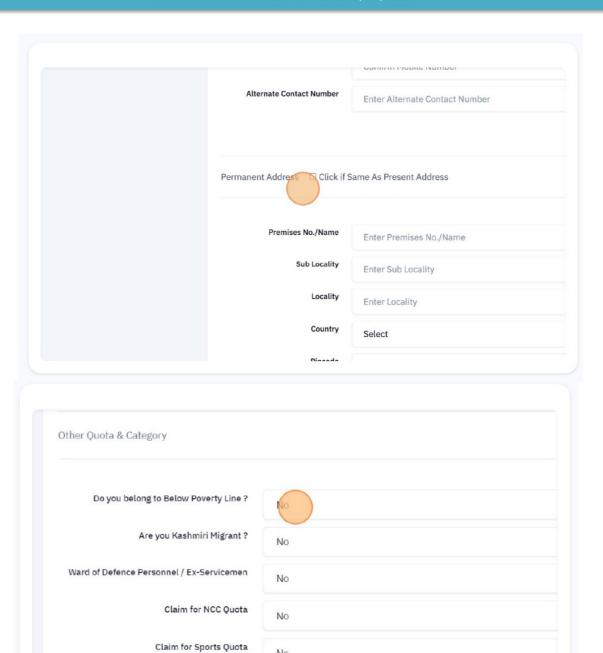
# 6.3 Continue with Application Form



Step 7: Complete the application form

Applicant have to fill in the other personal details and click save to complete the form.

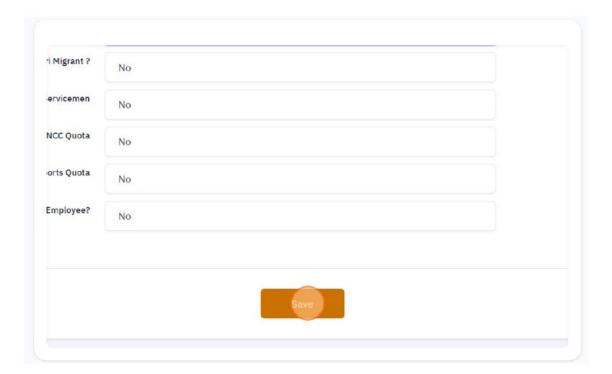




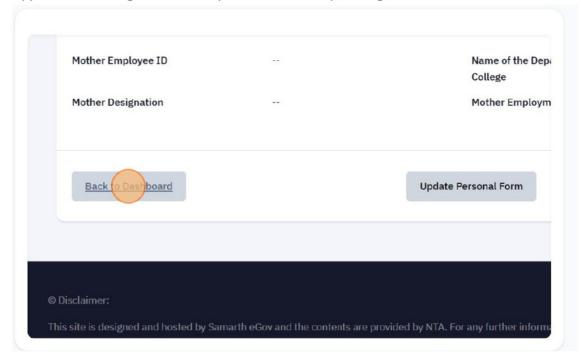
No

No

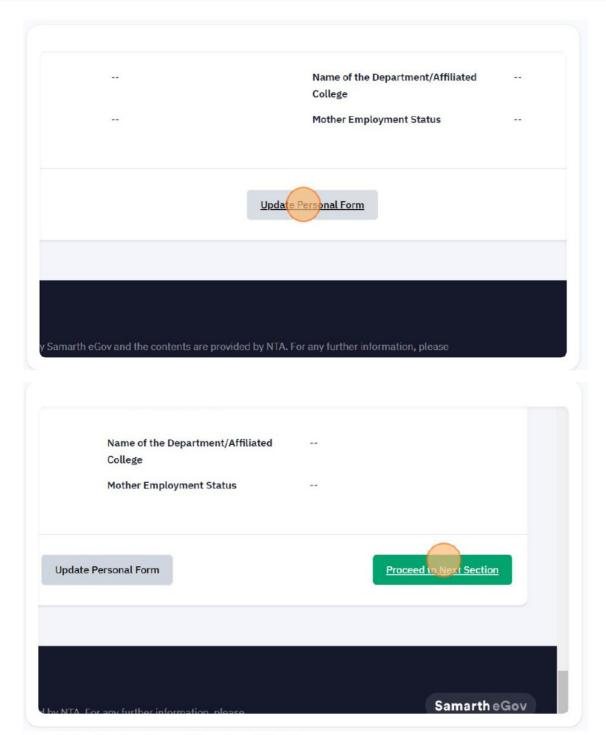
Are you a ward of University Employee?



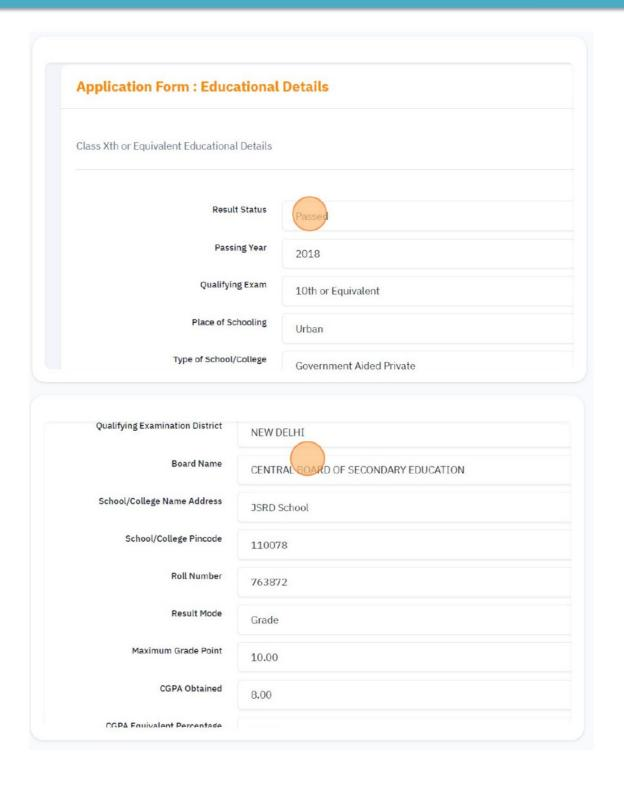
• Applicant also can go back to the previous section by clicking on "Back" button.

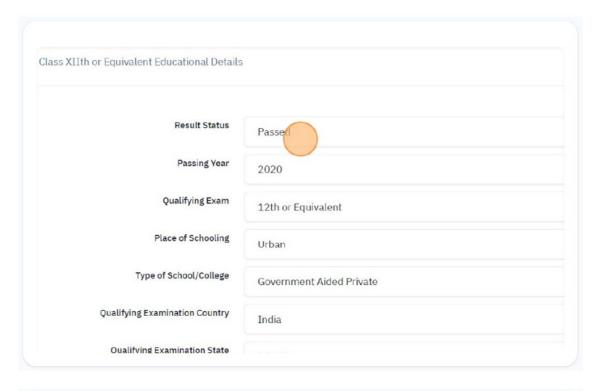


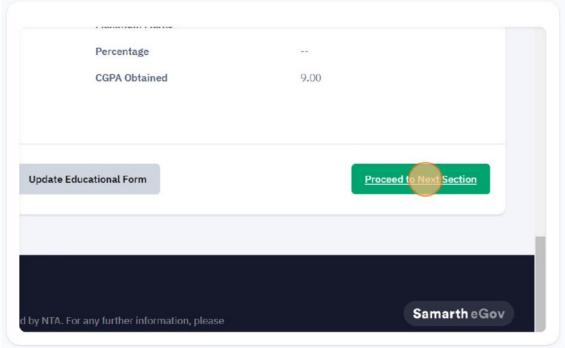
 Applicant can preview/update the personal details by clicking the "Update Personal Form" or may click "Proceed to Next Section" to go to next section.



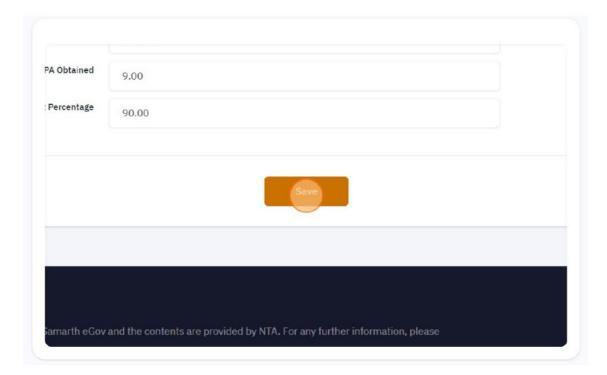
Step 8: Application Form: Educational Details



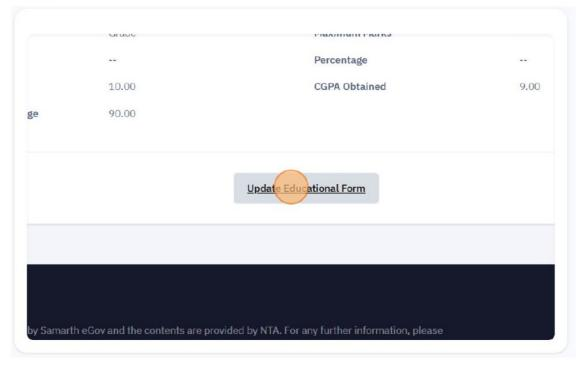


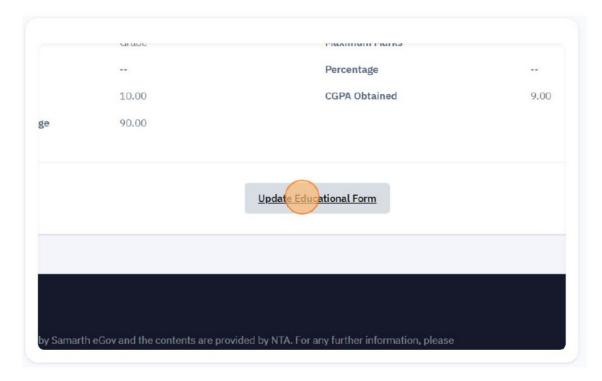


Applicant have to fill the Matriculation/10th and Intermediate/12th academic qualifications and click on the "save" button to continue.



 Applicant can modify the educational qualification by clicking on the "update educational form" button.



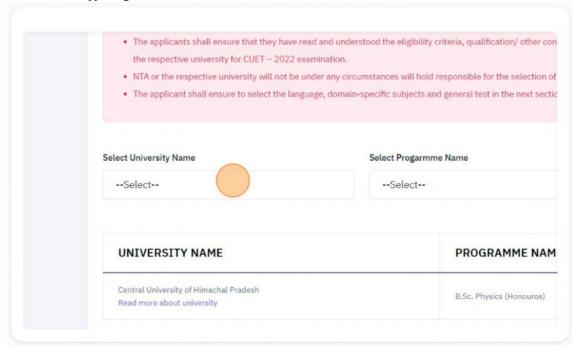


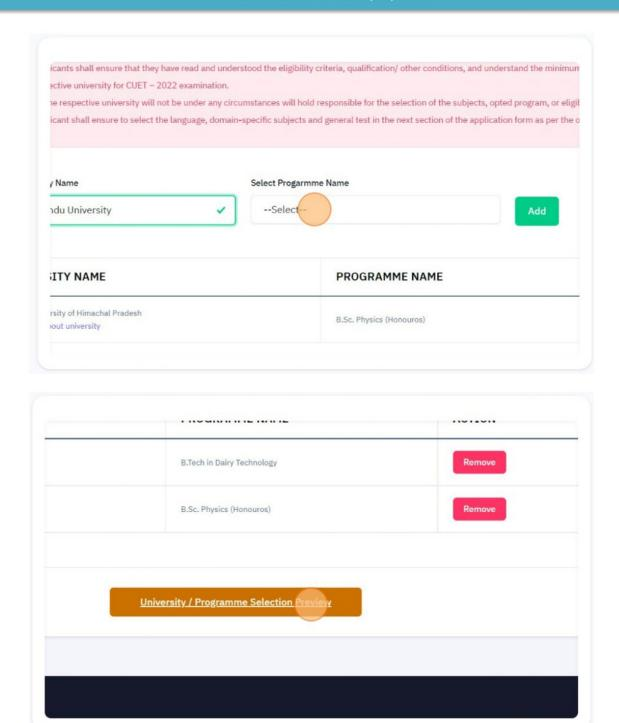
Step 9: Application Form: University / Programme selection section

Applicant have to select the University name & programme offered by the selected University.

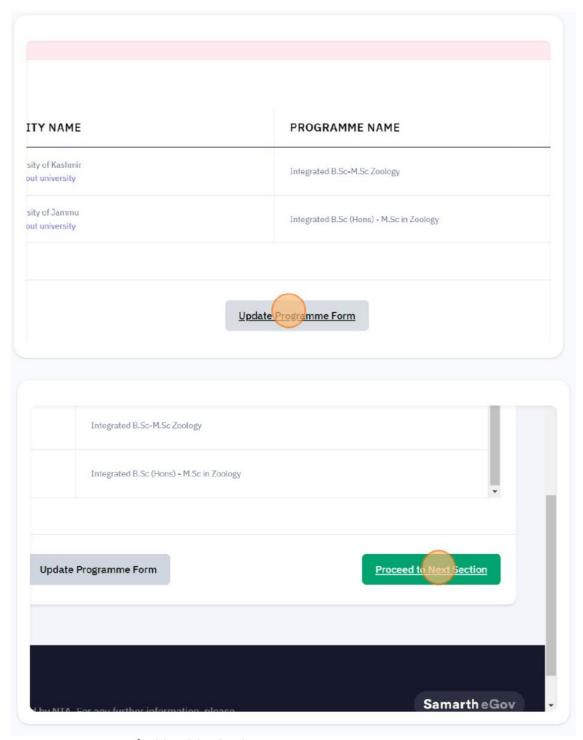
 Applicant can also deselect the selection by clicking on the Remove button present against each University and Programme selected.

Click on the *University/Programme Selection Preview* to move to the next section.





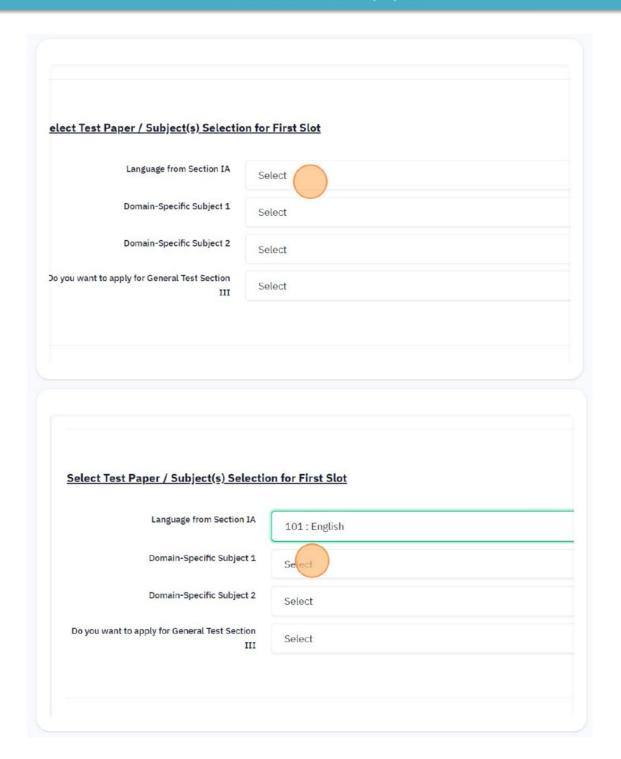
Applicant can update the programme form by clicking on the update programme form button.

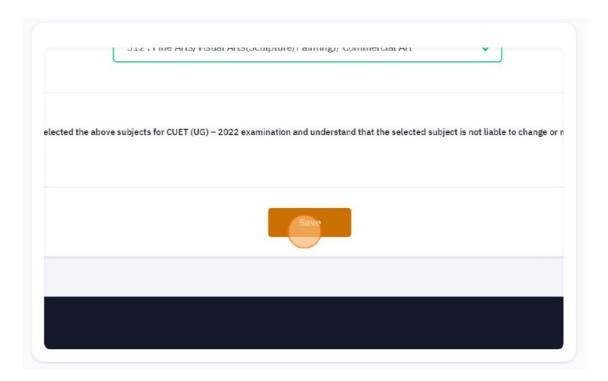


Step 10: Test Paper/Subject(s) selection

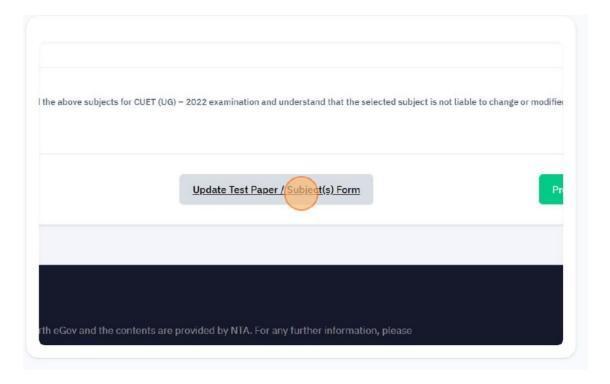
Applicant have to select the test paper/subject for the First & Second slot of the examination.

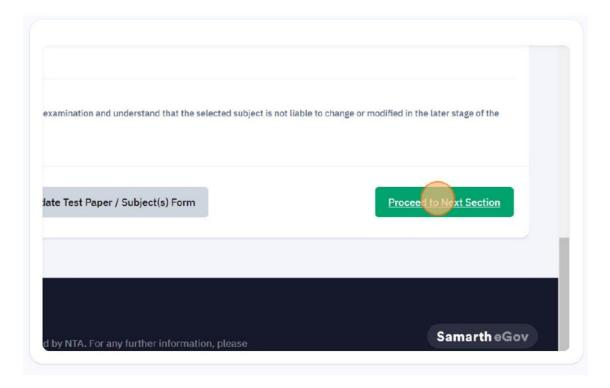
 Applicant must read the information bulletin of the respective University before test paper/subject selection.





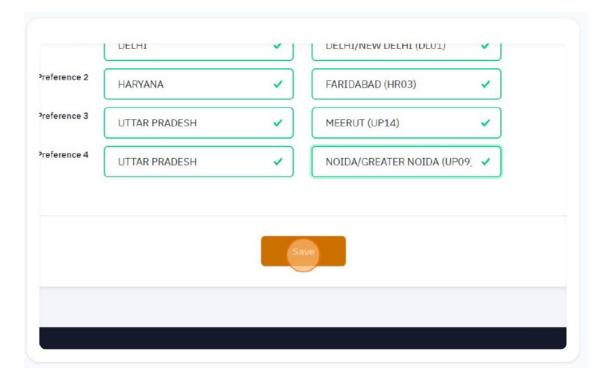
• Applicant can update the test paper/subject selection (if required) or move to the next section.



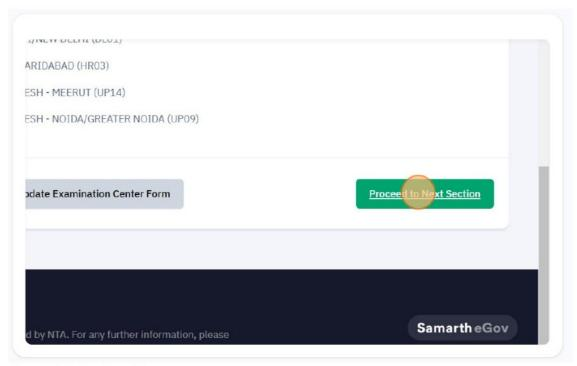


**Step 11: Examination Center Selection** 

- Applicant can select the four preferences of the examination center details on the basis of their preferences.
- Click the "save" button to proceed further.



• Applicant can also update the examination center (if required) or can proceed to the next section

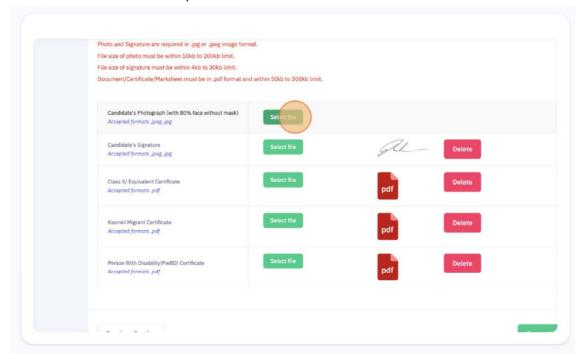


Step 12: Upload section

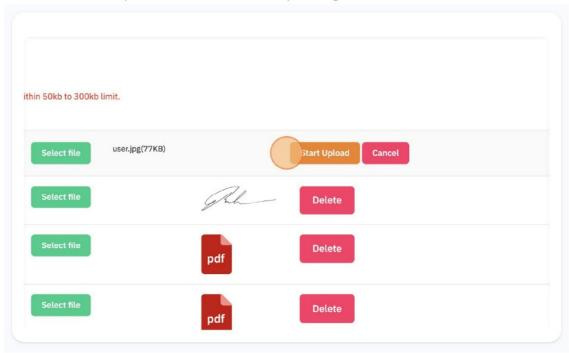
- Applicant have to upload the supporting documents for the details mentioned in the application form to move to the next section.
- The "delete" button is provided to delete the wrongly uploaded photo, signature & documents of the applicant.

Note: Please read the important information regarding the size and type of documents to be uploaded.

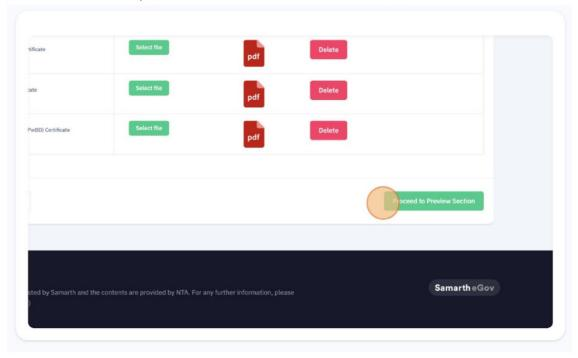
. Select the file to be uploaded



Then click on Start upload button to start the uploading



• Once all the files are uploaded click on Proceed to Preview Section

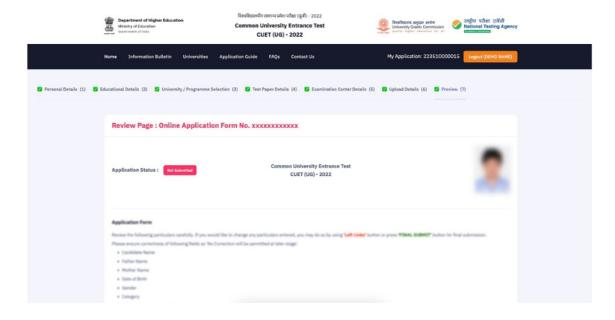


Step 13: Preview the complete Form

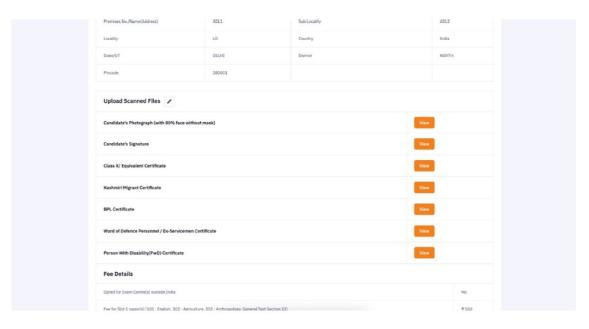
Applicant can view & update the application form before payment of the fee.

Note: Applicant must check all of the checklist (personal details + Test paper selection + declaration)

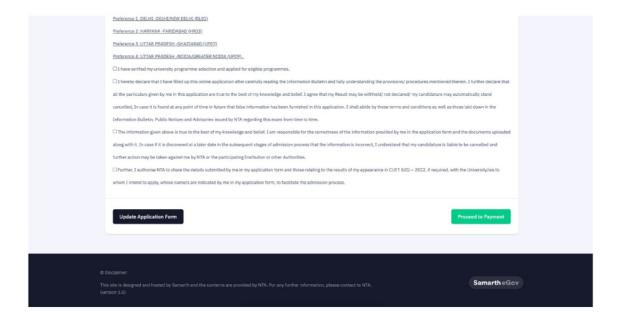
### before the final fee submission



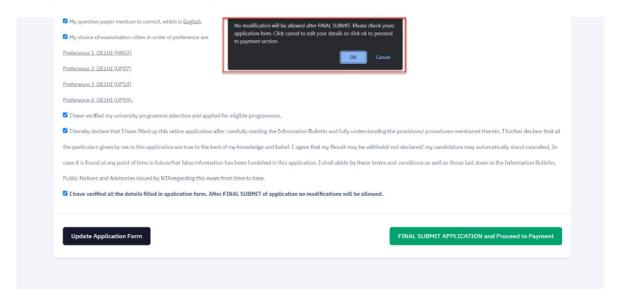
Once all the details are verified check all the uploaded documents using the view button in the **Uploaded Scanned Files** section.



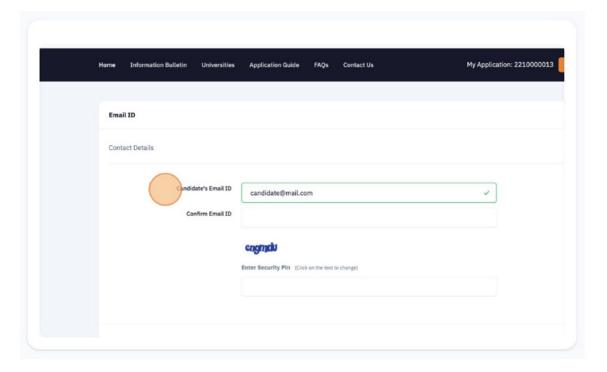
Now, in the **Particulars Checklist to be Verified** click on the all the checkboxes near each field items to confirm your acknowledgement on all the details furnished.



Step 14: Read the site message before fee submission



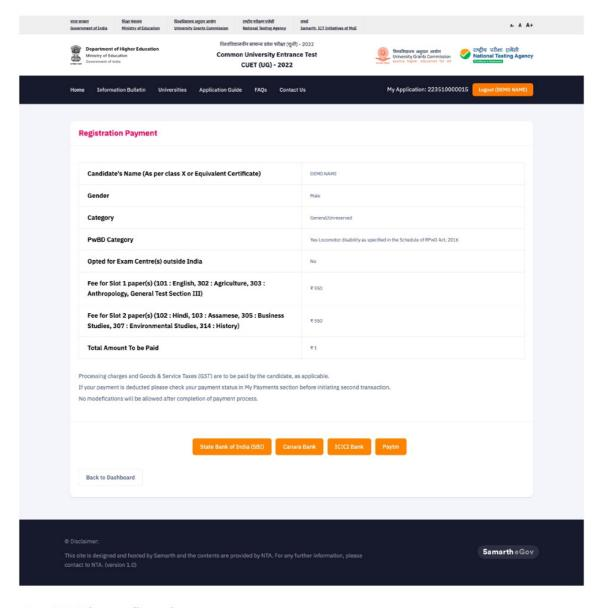
## Please confirm your Email ID in order to proceed to pay the fees



Step 15: Fee Payment

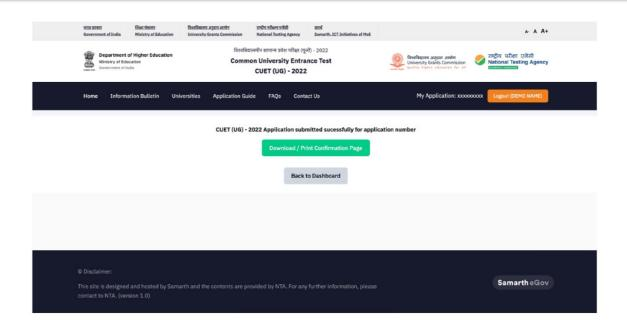
Applicant can now proceed to the payment of Application form among the different payment options.

Note: Examination form fee automatically fetched on the basis of test paper selection.



Step 16: Print confirmation page

Applicant must download the confirmation for the future reference.









#### Common University Entrance Test CUET (UG) - 2022

	C	ommon Universi	ty Entrai	nce Test CUET (UG) -	2022		
Application Number		22351000002	510000021				
				TIONAL TESTING AGENCY (N			
	IDIDATEIS	REQUIRED TO RETAIN TH	E PRINTOUT	OF CONFIRMATION PAGE FOR F	UTURE REFE	RENCE	
Personal Details		DEMONANT		F-th-t-N			
Candidate's Name		DEMO NAME		Father's Name	!	N/	
Mother's Name		MOTHER NAME 3-01-2000		Guardian's Name		GLARDIAN NAME	
				/		Male	
Nationality		Indian General/Unreserved		Are you Diabetic	Tutorial Classes in School		
Category			Voc /Loca	motor disability as specified in	1		1
PwBD Candidate with benchm		•	Schedule (	of RPwD Act, 2016 )	Sci	ibe Required	Yes
State/ UT from where 12th/ Eq			DELHI				
Medium of Schooling in 12th/E		Examination	Dogri			you Kashmiri Migrant	Yes
Are you a ward of University E			Yes			im for Sports Quota	Yes
Ward of Defence Personnel / B		emen	Yes		Cla	im for NCC Quota	Yes
Do you belong to Below Pover	-		Yes				
Test Paper / Subject(s) Sele					V.		
Test Paper / Subject(s) Selecti				/	-		
Language from Section IA	101 : E	J		Domain-Specific Subje		302 : Agriculture	
Domain-Specific Subject 2		ology/Biological /Biotecnology/Biochemi	istry /	Applied for General Te	est Section	Yes	
Test Paper / Subject(s) Selecti	on for Slo	ot-2	$\overline{}$				
Additional Language from Section IA & IB	105 : G	ujarati		Additional Language of IA & IB in lieu Spects subject	rom of Domain	107 : Malayalam	
Domain-Specific Subject 3	306 : C	hemistry		n-Specific Subject 303 : Anthropology		303: Anthropology	
Domain-Specific Subject 5		athematics/		Do in-Specific Subje	€t 6	Not Applicable	
Examination Center City Se	lection D	etails /		<b>V</b> /			
Question Paper Medium	Assamo						
Center City Preference 1		BLAIR (AN01)		Center City Peference		ITANAGAR/NAHARLAGI	JN (AL01)
Center City Preference 3		I (MG03)		Center City Preference		KOHIMA (NL02)	
Present Address :	_	L1, , , NICOBARS, AND		NICOBAR ISLANDS, India,			
Permanent Address :	/ ADI	L1, , , NICOBARS, AND	DAMA ANI	NICOBAR ISLANDS, India,	282001		
Contact Details :							
	late						
Candidate's Photograph			Candidate	s Signature			
	C	<b>,</b> '/			Th		
Fee Payment Details			·  -			<b>1-</b> :	
		ransaction Date		action ID	1000000	Transaction Orde	rID
223510000021 ₹ 1.		022-04-06 10:07:20	20220	406111212800110168253630	022020	361692	
University / Programme Sel MAHATMA GANDHI CENTRAL GURU GHASIDAS VISHWAVID CENTRAL UNIVERSITY OF GL Management CENTRAL UNIVERSITY OF AN	UNIVERS YAKAYA LARAT	BA (Honours) - Anthroj German Studies B.A. (H	pology lons.), Chine	ese B.A. (Hons.), 5-Years Integ		Degree B.AM.A. in Social	

Application number 223510000021, IP Address : 14.139.227.82, Generated On : 06-04-2022 16:57:44 IST, Page 1 of 1